

2016 FACT FILE

Universidad Complutense de Madrid (UCM)

This file and its content are under embargo until 6th September 2016 at 00:01 GMT

Who Rules?

Join the #QSWUR debate from 6 September

Fact file - Universidad Complutense de Madrid (UCM)

THE TOP UNIVERSITIES IN THE WORLD 2016/2017



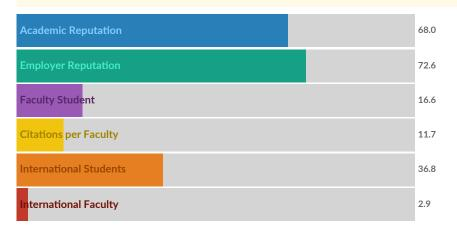
VALIDATED DATA

This is the underlying data used for rankings calculations and has undergone extensive checking but this has become a vast exercise so if anything looks unexpected, please contact us as soon as possible at rankings@qs.com

Students & Faculty Staff	Research Output - Papers and Citations			The research data used for the rankings is provided by		
Faculty Staff	4,647	Overall Research Output			Elsevier, from their Scopus database. Self-citations are excluded.	
Total Students	72,654	Citations				
Graduate Students	12,554	Citations (Excluding Self-Citations)	72,491	Five years of records are considered, comprising the		
Undergraduate Students	60,100	Citations (Normalized) 71,077			2011-2015 period for the 2016 rankings.	
International Faculty	67	Papers	20,994	Since 2015, QS normalizes the paper and citation		
International Students	9,697	Papers (Normalized)	21,811	counts, ensuring a fair balance between ciations		
The figures above are full time equivalent (FTE). In those cases where only the headcounts were available, the FTE was calculated by applying a ratio based on country or regional averages.		Research Output by Faculty Area		achieved in each of the five broad faculty areas.		
Ratios			Papers	Citations		
Citations per Faculty (normalized)	15.3	Arts & Humanities	1,465	1,185		
Duran va Franks (samuelle all	4.5	Engineering & Technology 3,546		12,264		
Papers per Faculty (normalized)		Life Sciences & Medicine	10,723	44,502		
Citations per Paper (normalized)	3.4	Natural Sciences	6,315	24,603		
Faculty per 100 Students	6.4	Social Sciences & Management	3,059	4,684		

THE TOP UNIVERSITIES IN THE WORLD 2016/2017

PERFORMANCE BY INDICATOR - YEAR 2016

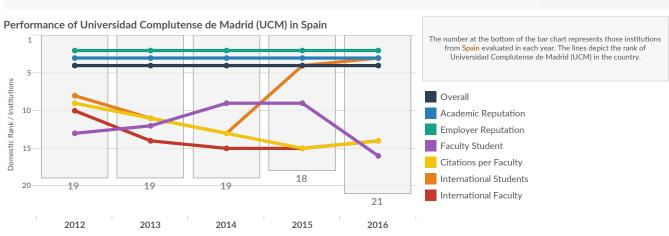


Ranks by Indicator	
Academic Reputation	122
Employer Reputation	111
Faculty Student	501+
Citations per Faculty	501+
International Students	364
International Faculty	501+

Empty records are due to missing data or a performance below the publication threshold for each indicator.

DOMESTIC PERFORMANCE





Universidad Complutense de Madrid (UCM) - Rank in Spain - Evolution by Indicator							Institutions Evaluated in Spain by Year	
	2012	2013	2014	2015	2016	•		
Overall	4	4	4	4	4	2012	19	
Academic Reputation	3	3	3	3	3			
Employer Reputation	2	2	2	2	2	2013	19	
Faculty Student	13	12	9	9	16	2014	19	
Citations per Faculty	9	11	13	15	14			
International Faculty	10	14	15	15	14	2015	18	
International Students	8	11	13	4	3		21	
Green colours indicate better results.	2016	21						

THE TOP UNIVERSITIES IN THE WORLD 2016/2017

RELEASE NOTES

Following significant methodological developments in 2015, no dramatic changes have been made for 2016 and the overall results reflect this stability. The following adjustments have been made for 2016

RELEASE DATE CHANGE

Our team is constantly monitoring the market in order to choose launch times of maximum impact. This year, we had reason at comparatively short notice to believe that the rankings would have greater impact slightly earlier. As a result, **this year, the results will be published on 6th September.** We apologise for any inconvenience this may cause and are ready to field any questions or provide any needful materials over the course of the next few days.

AFFILIATION CAP

In 2015 we implemented an affiliation cap, whereby papers with authors representing 10 or more affiliations were excluded altogether from our citations analysis. In response to feedback, we modified this approach for the QS World University Rankings by Subject earlier this year – applying a variable cap to ensure that no more than 0.1% of papers in any discipline be excluded. This approach has been rolled forward into the QS World University Rankings, essentially meaning that papers in say, Physics, will be accepted with a far higher number of affiliations than those in Accounting for example – more accurately reflecting the realities of research across different disciplines.

FACULTY AREA RANKINGS

Since the first publication of the QS World University Rankings by Subject in 2011, we have fielded quite a lot of confusion about the differences and similarities between the faculty are tables and the subject tables. To clear this up, we will present both sets of results together this year, in Spring 2017.

EXTENDED RANKINGS

This year the rankings are to be extended to 916 institutions from 891 – a net increase of 25 institutions. This continues an annual trend perhaps reflecting both increased interest in rankings participation and a general uplift in the global quality of universities. In order to ensure this trend can continue yet maintain a consistent measure for those already included, an adjustment has been made to the standardization method used for each indicator – locking the calculation of mean and standard deviation to the top 700 institutions in each indicator.

ANNUAL LAUNCH EVENT

The annual QS World University Rankings event prior to EAIE traditionally heralds the results, this year the event will be different. We'll have the time to prepare for some more in depth analysis, and you'll have the time to absorb the results, and come armed with challenging questions. See you on September 13.

To view the complete rankings click on http://bit.ly/QSWUR16_PR which will be live on Tuesday 6th September. Check out the methodology to gain a greater insight on how the rankings are compiled

To request press releases or if you have any query pertaining the promotion of the QS World University Rankings 2016/2017, please contact pressoffice@gs.com

Simona Bizzozero

Head of Public Relations <u>simona@qs.com</u> + 44(0)7880620856 +44 (0) 2072847248 @qs_pressoffice

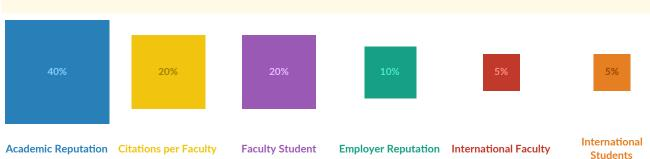
Jack N. Moran

PR Executive

jack@qs.com @JackNathanMoran

THE TOP UNIVERSITIES IN THE WORLD 2016/2017

INDICATORS - WEIGHTINGS & DEFINITIONS



Academic Reputation

Taken from the annual survey conducted by QS designed to evaluate the perceptions of academics from around the world regarding the best institutions in terms of research. In 2016, nearly 75,000 responses were recorded globally.

Employer Reputation

Taken from the annual QS survey aimed at gathering the views of employers around the world on the institutions providing the best professionals. In 2016, about 37,800 responses were analysed.

International Faculty

The International Faculty Index is simply based on the proportion of faculty members that are international. It is a proxy measure for how internationally attractive the university is to academic staff. Universities based in locations known for attracting high proportions of expatriates perform well here such as those in Hong Kong, Switzerland and UAE.

Citations per Faculty

This ratio measures the average number of citations obtained per faculty member, and is an estimate of the impact and quality of the scientific work produced by universities. This indicator is calculated using data from Scopus. To avoid anomalous results, an affiliation cap is applied discarding papers with an unusually high number of affiliations. Self-citations are excluded and citation counts are normalized, ensuring that citations achieved in each of the five broad faculty areas are weighted equally.

Faculty Student

This is the ratio between the number of academic staff and number of students. A higher number of teachers per student is an indirect indicator of the commitment of the institutions to high-quality teaching.

International Students

Similar in nature to the International Faculty Index, the International Students Index is based on the proportion of students that are international. It is a proxy measure for how internationally attractive the university is to students. Attracting international faculty and students can be challenging for institutions that are more nationally or regionally focussed.

Trusted. Independent. Global.

QS WORLD UNIVERSITY RANKINGS 2016/2017RESEARCH & ANALYSIS TEAM

Ben Sowter | **Head of QS Intelligence Unit**

Baerbel Eckelmann | Research Manager